

Dr. Patrick Dümmler
Cluster Manager
Health Tech Cluster Switzerland


Switzerland as a Health Tech Hub

3. Polish-Swiss Roundtable Pfäffikon SZ, November 9th, 2016



Excerpts from the LIMEDex Index Study

LIMEDex Index® – Swiss Medtech Country Report 2016

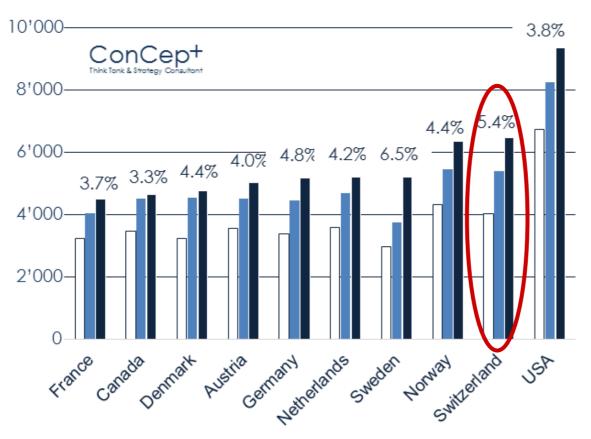


Prepared by ConCeplus – Think Tank & Strategy Consultant

Available on www.conceplus.com



Switzerland has an attractive healthcare market



□ 2005 ■ 2010 ■ 2014

Healthcare expenses per capita¹ [USD bn PPP]

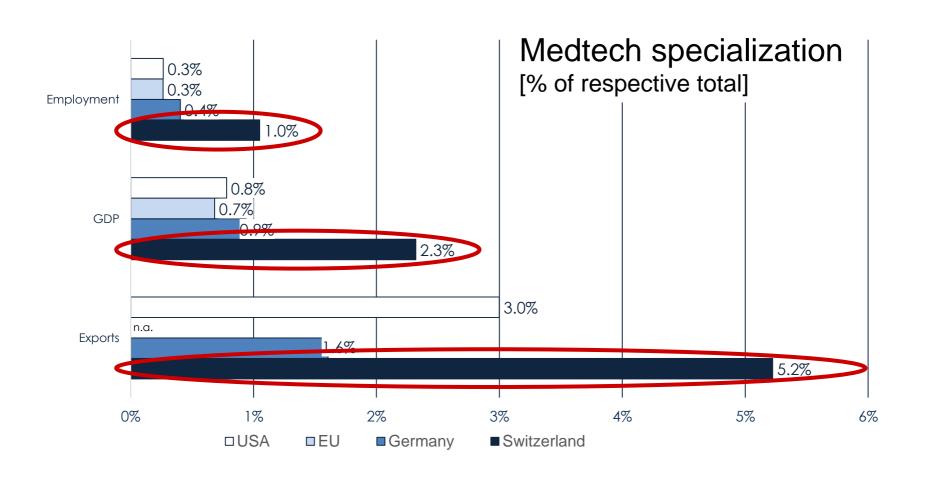
CAGR 2005-2014 in %

¹⁾ Total health expenditure per capita in USD, Purchasing Power Parity (PPP), shown are countries with the 10 biggest health expenses per capita

²⁾ According to WHO data Monaco and Luxembourg have higher per capita expenses than Switzerland but are omitted here due to their very limited absolute market size

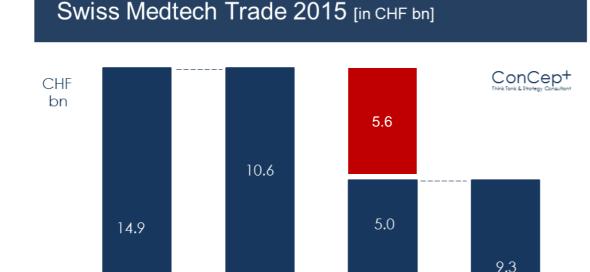


Switzerland has a very high relative medtech share





Manufacturing of medtech products was 14.9 bn



Comments

- Domestic Swiss Medtech production is estimated at CHF 14.9bn growing by 1.8% vs. 2014
- In 2015 Switzerland exported Medtech devices worth CHF 10.6bn (no change to 2014)
- Medtech imports represented a value of CHF 5.0bn in 2015 (+1.1% vs. 2014)
- Based on above figures domestic consumption was CHF 9.3bn and grew by 3.6% vs. 2014
- The Swiss Medtech trade surplus of CHF 5.6bn represents 15.4% of total Swiss trade surplus in goods

Exports¹

Domestic

Medtech

production

Domestic

consumption

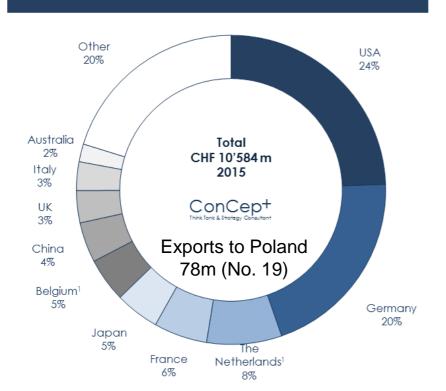
Imports¹

¹⁾ Reflects finished goods only Source: Own calculations based on data from Swiss Federal Customs Administration; ConCep+LIMEDex Index - Swiss Medtech Country Report 2016

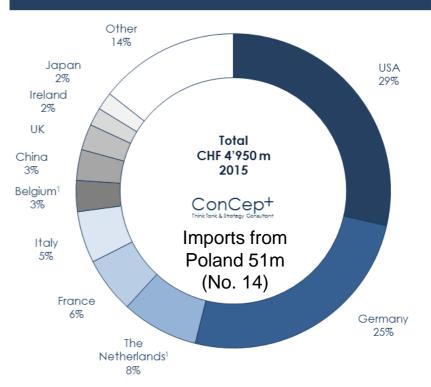


The US and Germany are the most important trading partners – Poland among top 20

Top 10 Swiss export destinations [% share of total Medtech exports, 2015]



Top 10 Swiss import sources [% share of total Medtech imports, 2015]



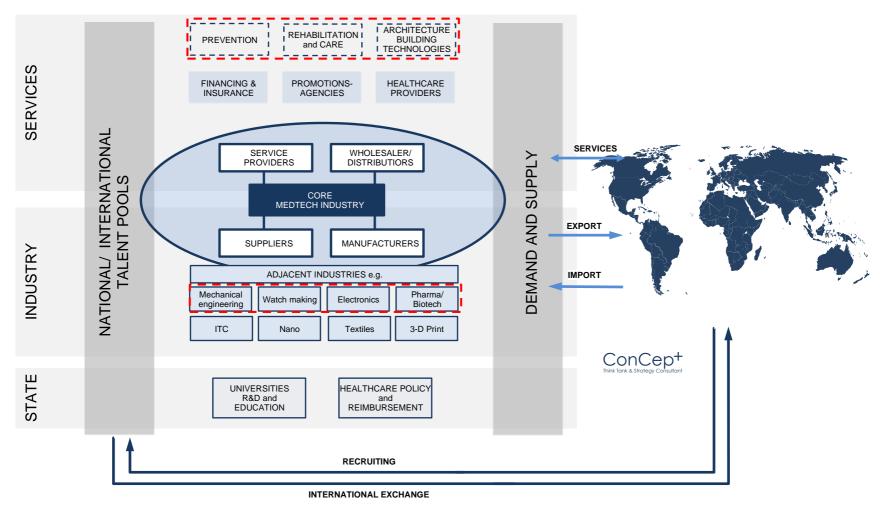
¹⁾ Data for the Netherlands and Belgium are overestimated as these countries serve as distribution centres for various Medtech companies ("Rotterdam" effect)



20 biggest medtech companies in Switzerland employ 43% of all Swiss medtech employees

Ranking	Company	Core manufacturing activities in Switzerland	Head- quarters	Employees in Switzerland 2015		Changes		Global sales in CHF m		R&D exp in CH		Changes	R&D/ sales 2015
				2015	2014	[%]	2015	2014	[%]	2015	2014	[%]	[%]
1	J&J Medical	Orthopedics, neurosurgery, cardiology, surgery	/ USA	6'000	6'000	0.0%	25'137	27'381	-8.2%	n.a.	1'574	n.a.	n.a.
2	Roche Diagnostics	In-vitro diagnostics	СН	2'370	2'200	7.7%	10'814	10'766	6%*	1'200	1'037	15.7%	11.1%
3	Sono∨a	Hearing systems	СН	1'238	1'200	3.2%	2'035	1'951	4.3%	150	126	19.0%	7.4%
4	Medtronic	Cardiovascular, orthopedics, neuroscience	USA	1'000	1'000	0.0%	20'232	16'918	19.6%	1'640	1'469	11.6%	8.1%
5	Zimmer Biomet	Orthopedics	USA	1'000	1'000	0.0%	5'989	4'649	28.8%	360	186	93.5%	6.0%
6	MettlerToledo	Precision instruments for laboratory	USA/CH	1'100	1'000	10.0%	2'392	2'473	-3.3%	110	n.a.	n.a.	4.6%
7	Baxter	Medication delivery, renal therapy, bio science	USA	1'100	900	22.2%	15'564	16'599	-6.2%	965	n.a.	n.a.	6.2%
8	B. Braun	Consumables for hospitals	GER	993	934	6.3%	6'600	6'528	1.1%	280	266	5.3%	4.2%
9	Dentsply	Dental products	USA	900	900	0.0%	2'670	2'904	-8.1%	80	76	5.3%	3.0%
10	Biotronik**	Cardiovascular diseases	GER	850	1'068	-20.4%	n.a.	n.a.	n.a.	n.a.	n.a.	n.a.	n.a.
11	Straumann	Dental implants	СН	780	764	2.1%	780	710	9.9%	n.a.	36	n.a.	n.a.
12	Stryker	Orthopaedics, neurotechnology and spine	USA	760	565	34.5%	9'932	9'625	3.2%	625	610	2.5%	6.3%
13	Hamilton**	Laboratory automation, liquid handling	СН	750	n.a.	n.a.	n.a.	n.a.	n.a.	n.a.	n.a.	n.a.	n.a.
14	Ypsomed	Injection systems	СН	738	712	3.7%	306	276	10.9%	28	24	16.7%	9.2%
15	Smith & Nephew	Orthopedics and wound management	UK	470	410	14.6%	4'594	4'577	0.4%	221	233	-5.5%	4.8%
16	Tecan	Laboratory instruments	СН	450	455	-1.1%	420	399	5.3%	30	40	-24.1%	7.1%
17	Coltene	Dental equipment and consumables	CH	360	375	-4.0%	155	162	-4.3%	5	5	2.4%	3.5%
18	Abbatt	Diagnostics	USA	350	400	-12.5%	9'546	10'070	-5.2%	690	669	3.1%	7.2%
19	Medela**	Breastpumps and medical vacuum solutions	СН	330	330	0.0%	n.a.	n.a.	n.a.	n.a.	n.a.	n.a.	n.a.
20	Mathys Orthopaedio	Orthopedics	СН	321	300	7.0%	130	139	-6.5%	n.a.	n.a.	n.a.	n.a.
Total				21'860	20'513	6.6%	117'296	116'127	1.0%	6'384	6'351	0.5%	5.4%

The Swiss healthtech ecosystem

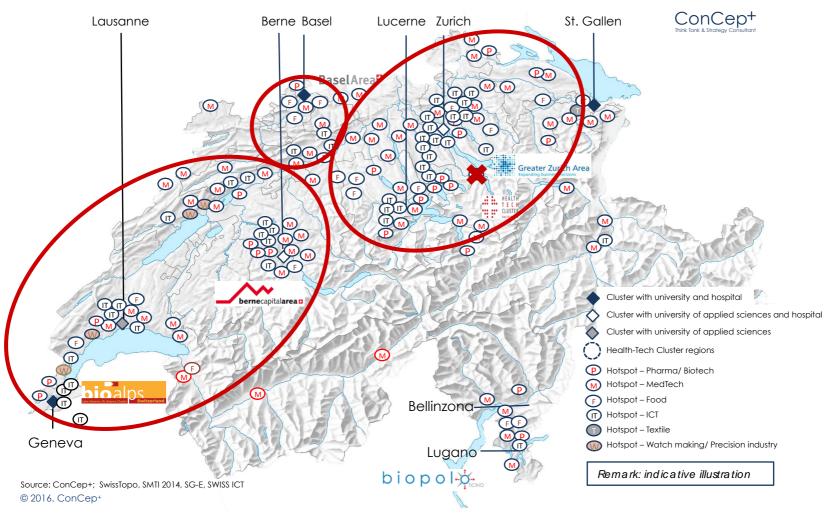


Source: Dümmler, Hofrichter, SMTI 2014; ConCep+



New adjacent industries and services in support of holistic healthcare offering creation

Healthtech hotspots in Switzerland





Health Tech Cluster Switzerland (HTCS) – Profile

- Health Tech Cluster Switzerland is a network of health tech stakeholders
- Over 185 members
- Manufacturers, suppliers, institutions for research and training, service providers, investors and clinics



Health Tech Cluster Switzerland – Industry network and value chain

manufacturers

medical technology pharmaceutics biotechnology diagnostics

healthcare providers

hospitals clinics doctors with a medical practice

other parties represented

research
suppliers
specialized service providers
dealers/distributors
health insurance companies
patients
regulators
associations



HTCS – An international network

Cooperation partners are:

- BIOPRO Baden-Württemberg
- ecoplus. Niederösterreich
- Forum MedTech Pharma e.V.
- Gesundheitstechnologie-Cluster Business Upper Austria
- Health Tech Cluster Switzerland
- Human.technology Styria
- ARGE LISAvienna
- Medical Valley EMN e. V.
- Cluster Life Sciences Tirol
- TIS Techno Innovation Südtirol
- ZukunftsAgentur Brandenburg





Health Tech Cluster Switzerland – Services for members

- Networking and market access
- Information and expertise
- Coaching and innovation support
- Studies and reports
- Communication and marketing



Health Tech Cluster Switzerland – Next events

 Nov. 10th – Health Tech Start-Ups: Start-Up Day, Zurich

 Nov. 24th – Health Tech Experts Wearables, ISO 13485, Root D4